



Fully integrated Rebar Detector

Get the most trusted instrument for rebar detection, cover depth and rebar diameter measurements.

The challenge

Concrete structures contain reinforcement bars to strengthen the construction. The Profoscope instruments are used to accurately determine the location of rebars and their cover depth beneath the surface. The instruments can also assess the rebar diameter. The Profoscope's rebar detection function and its capability of separating rebars which are located close to each other are groundbreaking.

The Profoscope Solution

Profoscope has a unique real-time rebar-visualization, allowing the contractor to actually "see" the location of the rebar beneath the concrete surface. This is coupled with rebar-proximity indicators and optical and acoustical locating aids.

The Profoscope⁺ has all the features of the classic Profoscope. In addition, the instrument can record measurement data, manually or automatically. This increases testing efficiency on the construction site significantly. The included software tool allows post-processing or exporting of the collected data.

Benefits to the Customer

Versatility; rebar location and orientation, cover measurement and rebar diameter assessment all provided by a single, fully integrated, cordless instrument.

Ease of use; the intuitive user interface and the the realtime visualization of the rebars make the instrument very easy to use.

Durability; Sealed housing for use in rough environment with replaceable protection cover for long lasting performance, over a wide temperature range.

Memory functions (Profoscope⁺ **only);** Two different modes of operation are supported:

1. Manual data storage allows the user to save concrete cover and rebar diameter on individually chosen spots.

2. Automatic data storage is especially designed for surface scans. Every time a rebar is detected, the cover value is stored automatically.

Data export and analysis (Profoscope⁺ **only);** The ProfoLink software offered by Proceq is a professional tool to analyze the measurement results.





Fully-Integrated, Cordless Design



The Profoscope is designed for single handed operation. All functions can be programmed/activated using the two function keys and the navigation.

The instrument is compact, light and robust. This makes it suitable for use on a construction site.

- 1 Display 2 Navigation 3 Reset key 4 Center of probe
- 5 LED indicator6 Function key7 On/off button8 Battery compartment9 Center line

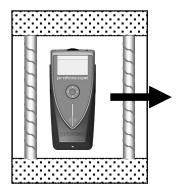
Icon Based Menu System

The menus are designed with intuitive icons to make the Profoscope language independent.

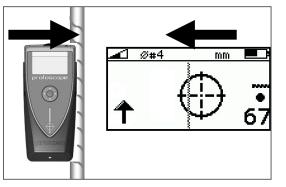


Real-time Visualization of Rebars

The Profoscope makes rebar location faster and simpler than ever before. A rifle scope shows the position of the rebar beneath the instrument in real time. Every Profoscope is supplied with a start-up test kit as standard. This kit allows the user to familiarize him/herself with the operation of the instrument.



Locating a rebar







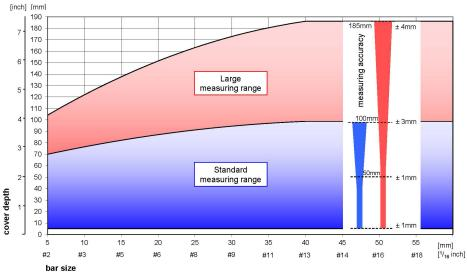




Measuring Range

This graph shows the maximum possible measuring range for the Profoscope, compliant with BS1881 part 204. Please note: This is based on a single rebar with sufficient clearance to neighboring rebars.

Manual Storage Mode Automatic Storage Mode



The Profoscope is calibrated for mesurements on nonstainless steel rebars fastenend with binding wires only.

When measuring on welded meshes the displayed values must be corrected.


Note: The rebar diameter can be measured up to a cover of 64mm (2.5 inch).

Advanced Features of Profoscope⁺

Manually recording the measurements of a test series is time consuming and is an unnecessary source of error. With the various data storage modes of the Profoscope⁺, taking notes is not necessary anymore.

Memory Function and ProfoLink

The graphic display of the Profoscope+ shows all necessary information while acquiring data on site.



Object number Measurement number proce 📕 🎍 | ? Objects Date & Time Minimum cover Maximum cover Regional setting Total Object (12/08/2009. 20 n 107 mm 001 Cont alue diagram [measure nent order] alue / Bar diameter Statistics 31 mm / 16 mm 20 mm / 18 mm 102 mm / 20 mi Aean cov 140 120 100 80



The collected measurement values can then be analyzed with the ProfoLink PC tool.



Technical Information

Measuring Range

See graph on previous page for maximum range relative to bar diameter.

Power Supply	
Power source	2 x 1.5 V AA (LR6) batteries
Voltage range	3.6 V to 1.8 V
Current Consumption	
Power on, backlight off	~ 50 mA
Power on, backlight on	~ 200 mA
Sleep mode	~ 10 mA
Power off	< 1 µA
Battery Lifetime	
Backlight off	> 50 h
Backlight on	> 15 h
Time Outs	
Sleep mode	30 s
Auto shut down	120 s
Environmental Condit	ions
Temperature range	-10° to 60° C (14° to 140° F)
Humidity range	0 to 100% rH
Protection class	IP54
Standards and Regula	ations Applied
BS1881 part 204; DIN104	5; SN 505 262; DGZfP B2
Data Storage (Profoso	cope+ only)
49'500 measurements tota	al (500 objects with 99 measurements)

Compatibility ProfoLink: Windows 2000, XP, Vista, 7, 8

Ordering Information

Unit	
Part Number	391 10 000
	Profoscope unit consisting of: Profoscope incl. start-up test kit and accessories (batteries, canvas bag, carrying strap, chalk, documentation)
Part Number	391 20 000
	Profoscope⁺ unit consisting of: Profoscope⁺ incl. start-up test kit and accessories (batteries, memory card, USB-cable, canvas bag, carrying strap, chalk, documentation, ProfoLink software)



Accessories

Standard Accessories delivered with the Profoscope / Profoscope*		
391 80 100	Canvas bag	
350 74 025	Battery type AA	
391 80 110	Carrying strap	
Additional Accessories delivered with the		
Profoscope ⁺ only	1	
391 80 803	USB cable type A-mini B	
391 80 111	Memory card microSD, 2GB	
391 80 112	CD incl. ProfoLink	
Optional Accessories		
391 10 121S	Self-adhesive protection covers (Set of 3)	
390 00 270	Calibration test block	
325 34 018S	Chalk (Set of 10)	

Service & Warranty Information

Proceq is committed to providing complete support for the Profoscope by means of our global service and support facilities. Furthermore, each Profoscope is backed by the standard Proceq 2-year warranty and extended warranty options.

Standard Warranty		
	Electronic portion of the instrument: 24 months	
	echanical portion of the instrument: 6 months	
Extended	Warranty	
391 88 001	Additional 1-year warranty*	
391 88 002	Additional 2-year warranty*	
391 88 003	Additional 3-year warranty*	
* An extended warranty of one, two or three years can be purchased at time of order or within 90 days thereafter.		



Subject to change without notice. All information contained in this documentation is presented in good faith and believed to be correct. Proceq SA makes no warranties and excludes all liability as to the completeness and/or accuracy of the information. For the use and application of any product manufactured and/or sold by Proceq SA explicit reference is made to the particular applicable operating instructions.

Head Office

Proceq SA Ringstrasse 2 CH-8603 Schwerzenbach Switzerland Phone: +41 (0)43 355 38 00 Fax: +41 (0)43 355 38 12 info@proceq.com www.proceq.com



